





FEATURES

- Heavy Industrial CE Approval
- 10 V/m EMI Protection
- ±0.25% Pressure Accuracy
- ±1.0% Total Error Band
- ±3°C Temperature Output Accuracy
- -10°C to +60°C Compensating Temperature
- -20°C to +85°C Operating Temperature

APPLICATIONS

- Industrial Process Control and Monitoring
- Advanced HVAC Systems
- Refrigeration Systems
- Automotive Test Stands
- Off-Road Vehicles
- Pumps and Compressors
- Hydraulic/Pneumatic Systems
- Agriculture Equipment
- Energy Generation and Management
- Pool/Spa Pump Monitoring

MEAS M5600

Wireless Pressure Transducer

- Digital 24-bit ADC output, I²C protocol
- Bluetooth® 4.0 wireless connection
- Ce compliant with a variety of pressure ports
- Compact and battery powered [CR2050 OR CR2032]
- Optional stainless steel snubber
- Weatherproof (IP66/IP67)
- FCC certified
- Stainless steel and polycarbonate enclosure
- Gage, sealed, compound
- IOS, Android™ and Windows® XP/7+ compatible

The modular M5600 wireless pressure transducer from our Microfused line is enclosed in a stainless steel and polycarbonate housing. This high accuracy, 24-bit ADC digital output wireless transducer eliminates hard wiring and provides remote process control and monitoring via Bluetooth® 4.0 Wireless Communication. This series is suitable for measurement of liquid or gas pressure, even for difficult media such as contaminated water, steam, and mildly corrosive fluids.

The wetted material of the pressure port is made of 316L stainless steel and the transducer's durability is excellent with no O-rings or organics exposed to the pressure media. The M5600 is weatherproof and exceeds the latest heavy industrial CE requirements.

This product is geared to the OEM customer for mid to high volumes. TE stands ready to provide a custom design of the M5600 where the volume and application warrants. Additional configurations not listed are available. Please inquire for further information.



STANDARD RANGES

Range (psi)	Range (Bar)	Gage	Sealed	Compound
0 to 050	0 to 3.5	•		•
0 to 100	0 to 007	•		•
0 to 200	0 to 010	•		•
0 to 300	0 to 020	•		•
0 to 500	0 to 035	•		•
0 to 01k	0 to 070	•	•	•
0 to 03k	0 to 200	•	•	•
0 to 05k	0 to 350	•	•	•
0 to 10k	0 to 700	•	•	•
0 to 15k	0 to 01k	•	•	•

Intermediate ranges available upon request.

PERFORMANCE SPECIFICATIONS

Ambient Temperature: 25°C (unless otherwise specified) For custom configurations, consult factory.

	Parameters	Min	Тур	Max	Units	Notes	
	Supply Voltage	2.3	3	3.6	V_{DC}	Replaceable CR2050 battery	
	Accuracy	-0.25		0.25	%F.S.	RSS of linearity, hysteresis, and repeatability	
Temp	erature Output Accuracy	-3		3	°C		
	Output Protocol		Digital I ² C	;			
	Resolution		24		Bit		
	Endurance	1.00E+6			0~FS Cycles		
	Stability	-0.25		0.25	%F.S./year		
	Total Error Band	-1		1	%F.S.	@25°C over compensated range	
	Proof Pressure	2X		20k psi	Rated		
	Burst Pressure	5X		20k psi	Rated		
Com	pensated Temperature	-10		+60	°C		
Or	perating Temperature	-20		+85	°C	with CR2060 battery	
Ot.	berating reinperature	-20		60	°C	With CR2032 battery	
S	torage Temperature	-40		+120	°C	without battery	
	Wireless Protocol	Bluetooth®	4.0 Wireles	s Connection o	r above		
Rece	eiver Operating System	Android™ 4	1.3 or above	e, iOS 7 or abov	ve, Windows® XP/	7 or above	
Sig	gnal Pairing Distance	65 feet					
Signa	l Transmission Distance	65 feet affe	cted by rec	eiver antenna a	and blocking objec	ts	
	Battery Life	2-years typi transmissio		0 350mAH batte	ery, 1-year typical	CR2032 210mAH battery; 5 second	
L	Low Battery Warning		2.5V _{DC} , red battery symbol in app				
	Weatherproof		IP66 & IP67				
Pr	Pressure Port Material		17-4P Stainless Steel Port, 316L Stainless Steel Snubber				
	Enclosure		Stainless Steel and Polycarbonate				
	Shock		50g, 11msec Half Sine Shock per MIL-STD-202G, Method 213B, Condition A				
Vibration		±20g, MIL-S	STD-810C,	Procedure 514	.2, Fig 514.2-2, Cu	urve L	
Mada							

Note:

Battery life depends on its capacity, operating temperature and signal transmission interval.

Sony Battery CR2050W or CR2032W offers high operating temperature up to 125°C.

Temperature can impact battery capacity retention even in idle. Check battery specifications for more details.

Factory default data transmission rate is 5sec, which can be adjusted from 100msec to 5sec in smartphone app or PC software.



Compliances

EN 55022 Emissions Class A & B

IEC 61000-4-2 Electrostatic Discharge Immunity (4kV contact/8kV air)

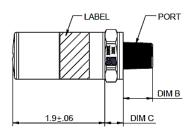
IEC 61000-4-3 Radiated, Radio-Frequency Electromagnetic Field Immunity (10V/m, 80M-1GHz); deviation <1.5%

RoHS

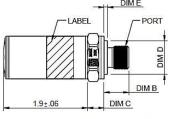
FCC

Bluetooth®

DIMENSIONS









* FOR PRESSURE PORT CODE:5,6,E,F,P,N,W

PRESSU			

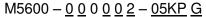
Code	Port	Dim B	Dim C Typ.	Dim D Typ.	Dim E Typ.
2	1/4-19 BSPP	0.547 [13.9]	0.366 [9.3]	0.708 [17.98]	0.075 [1.91]
3	G3/8 JIS B2351	0.615 [15.6]	0.366 [9.3]	0.858 [21.78]	0.075 [1.91]
4	7/16-20UNF MALE SAE J1926-2 STRAIGHT THREAD O-RING BUNA-N 90SH-904	0.508 [12.9]	0.366 [9.3]	0.800 [20.32]	0.075 [1.91]
5	1/4-18 NPT	0.600 [15.24]	0.366 [9.3]	N/A	N/A
6	1/8-27 NPT	0.390 [9.91]	0.366 [9.3]	N/A	N/A
В	G1/4 JIS B2351	0.547 [13.9]	0.366 [9.3]	0.708 [17.98]	0.075 [1.91]
E	1/4-19 BSPT	0.500 [12.7]	0.366 [9.3]	N/A	N/A
F	1/4-19 BSPP FEMALE (without snubber)	0.621 [15.8]	0.366 [9.3]	N/A	N/A
Р	7/16-20UNF FEMALE SAE J513 STRAIGHT THREAD WITH INTEGRAL VALVE DEPRESSOR	0.43 [10.9]	0.444 [11.3]	N/A	N/A
Q	M10 x 1.0 mm ISO 6149-2	0.449 [11.4]	0.366 [9.3]	0.543 [13.79]	0.075 [1.91]
N	7/16-20UNF FEMALE SAE J513 STRAIGHT THREAD	0.43 [10.9]	0.444 [11.3]	N/A	N/A
S	M12 x 1.5 mm ISO 6149-2	0.531 [13.5]	0.366 [9.3]	0.661 [16.79]	0.098 [2.49]
U	G/14 DIN 3852 FORM E GASKET DIN3869-14 NBR	0.519 [13.2]	0.366 [9.3]	0.744 [18.9]	0.079 [2.01]
W	M20 x 1.5 mm ISO 6149-2	0.551 [14.0]	0.441 [11.2]	N/A	N/A
G	M14 x 1.5 mm ISO 6149-2	0.531 [13.5]	0.366 [9.3]	0.740 [18.8]	0.98 [2.49]

HOW TO OPERATE

Please refer to the <u>M5600_U5600 Installation Manual</u> and <u>M5600_U5600 Software Manual</u>. **Note:** Communication is max 65 feet



ORDERING INFORMATION





Lasei ivid	arrang			
Pressure Port				
2	1/4-19 BSPP			
3	G3/8 JIS B2351			
4	7/16-20UNF Male SAE J1326-2 Straight Thread O-Ring BUNA-N 90SH-904			
5	1/4-18 NPT			
6	1/8-27 NPT			
В	G1/4 JIS B2351			
E	1/4-19 BSPT			
F	1/4-19 BSPP Female w/o Snubber			
Р	7/16-20 UNF Female SAE J513 Straight Thread			
N	7/16-20 UNF Female SAE J513 Straight Thread			
Q	M10x1.0mm ISO 6149-2			
S	M12x1.5mm ISO 6149-2			
U	G1/4 DIN 3852 Form E Gasket DIN3869-14 NBR			
W	M20x1.5mm ISO6149-2			
G	M14x1.5mm ISO6149-2			

Pressure Type		
G	Gauge	
S	Sealed (≥1kpsi)	
С	Compound	

Compound pressure range is -14.7 to xxxpsig or -1 to xxxbarg. (e.g. 200PC: -14.7 to 200psig, 020BC: -1 to 20barg)

Pressure Range [psi]				
psi	bar			
STD	STD			
050P	3.5B			
100P	007B			
200P	010B			
300P	020B			
500P	035B			
01KP	070B			
03KP	200B			
05KP	350B			
07KP	500B			
10KP	700B			
15KP	01KB			

Intermediate Ranges between 3.5bar to 1kbar available upon request

NORTH AMERICA

Measurement Specialties, Inc., a TE Connectivity Company Phone: 1 800-522-6752 Email: customercare.frmt@te.com

EUROPE

Measurement Specialties (Europe), Ltd., a TE Connectivity Company Phone: +31 73 624 6999 Email: customercare.lcsb@te.com

ASIA

Measurement Specialties (China), Ltd., a TE Connectivity Company Phone: 86 0400-820-6015 Email: customercare.shzn@te.com

TE.com/sensorsolutions

Measurement Specialties, Inc., a TE Connectivity company.

Measurement Specialties, TE Connectivity, TE Connectivity (logo) and EVERY CONNECTION COUNTS are trademarks. All other logos, products and/or company names referred to herein might be trademarks of their respective owners.

The information given herein, including drawings, illustrations and schematics which are intended for illustration purposes only, is believed to be reliable. However, TE Connectivity makes no warranties as to its accuracy or completeness and disclaims any liability in connection with its use. TE Connectivity's obligations shall only be as set forth in TE Connectivity's Standard Terms and Conditions of Sale for this product and in no case will TE Connectivity be liable for any incidental, indirect or consequential damages arising out of the sale, resale, use or misuse of the product. Users of TE Connectivity products should make their own evaluation to determine the suitability of each such product for the specific application.

© 2015 TE Connectivity Ltd. family of companies All Rights Reserved.